PUSH-PULL CABLES For marine engine and gearbox

Flexball offers a full range of push-pull cables both for the pleasure boats and for the professional boats sector. All cables are supplied with either brass or stainless steel terminals.

Туре	Code	Stroke (mm)	Thread 1st end	Thread 2 nd end	Conduit diameter	Application
E2	E2-ffF	80	10/32 UNF	10/32 UNF	7	Volvo Penta®: inboard, sterndrive
	=	-				
E3	E3-ffF	80	10/32 UNF	10/32 UNF	8	Volvo Penta®: inboard, sterndrive
	-					
E4	E4-ffF	80	1/4X28 UNF	1/4X28 UNF	9,5	Volvo Penta®: inboard, sterndrive
E6	E6-mm.mmM	80	M6	M6	9,5	Special applications
	╡					

HOW TO ORDER

With the exception of E6 cables, which are used for special applications, the length of all the other cable is in feet.

To convert feet to meters multiply by 0.305 and round to the nearest quarter of a meter.

To convert meters to feet, divide by 0.305 and round up to next foot.

If for example we need to use a 4.5 meter cable, the length in feet is:

4.5: 0.305 = 14.75

so, rounding to the next foot, the length to order is 15 feet.

For installations with outboard motors it is advisable to add 1 meter (3 feet) to the measured length; this will allow the proper movement of the engine.

The ordering code structure of the cable is as follows:



The parameters which must be filled into the table to specify the cable are x and ff:

- x = 1,2,3,4,5 identifies the type of cable
- ff is the cable length in feet

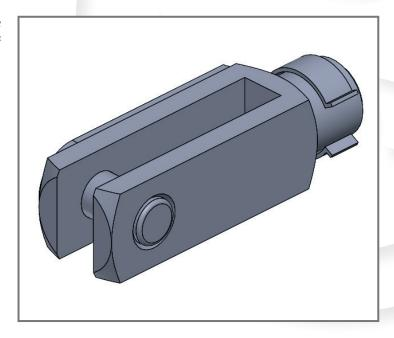
For example, if we order 13-feet cable type E5, the code is: E5-13F

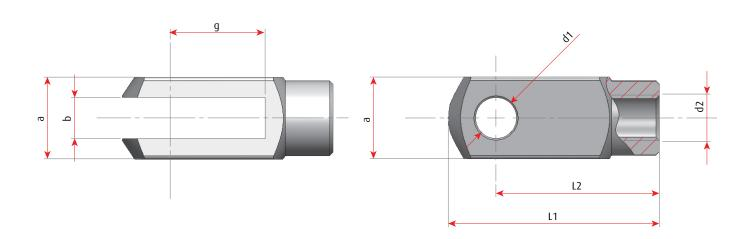


TACCESSORIES

CLEVIS

To determine the right size of the fork, look at the dimension "M1" on the drawings and tables of Flexball, pull and push-pull cables.





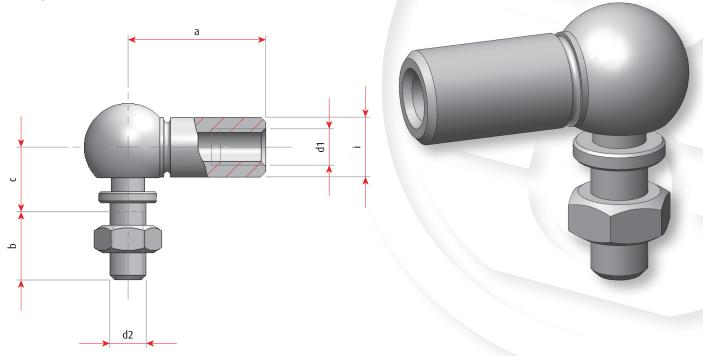
7	Туре	В	d1	d2	g	a	L1	L2	Clevis code	Set Code (clevis + pin)
	5x10	5	5	M5	10	10	26	20	D-0099.01.01.01	0-0099.01.00.01
	5x20	5	5	M5	20	10	36	30	D-0099.01.02.01	0-0099.01.00.03
-	6x24	6	6	1/4x28	32	16	58	48	D-0099.01.04.10	0-0099.01.00.00

Note:

Accessories with thread M5 can be used on cables with rod thread 10/32 UNF

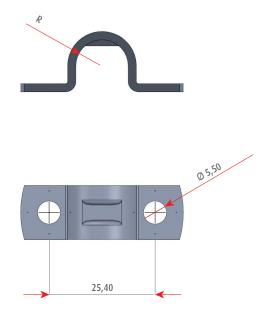


BALL JOINT

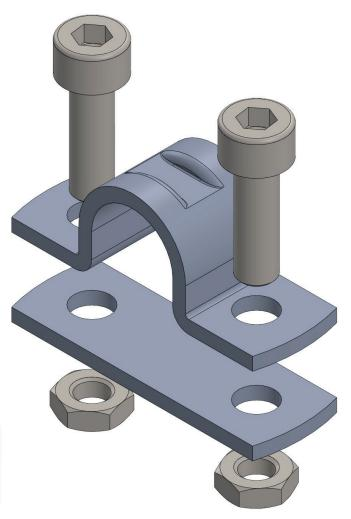


Туре	a	i	d1	d2	С	b	Code
AS8	22	10	M5	M5	9	7	D-0099.04.01.00

CLAMP



Type of cable	R	Set Code (clamp + bracket + 2 screws + 2 nuts)
E2/E3	9,5	0-0099.11.06.01
E4	12,5	0-0099.11.06.02





DUAL STATION SELECTOR

Combines the action of the single lever control from either of two command stations and provides a single output to the gearbox lever.



Flexball Italiana S.r.l.

Via San Luigi 13/A - 10043 Orbassano (To) - Italy

Tel 0039.011 90.38.900 - Fax 0039.011 90.38.747 info@flexballitaliana.com www.flexballitaliana.com

